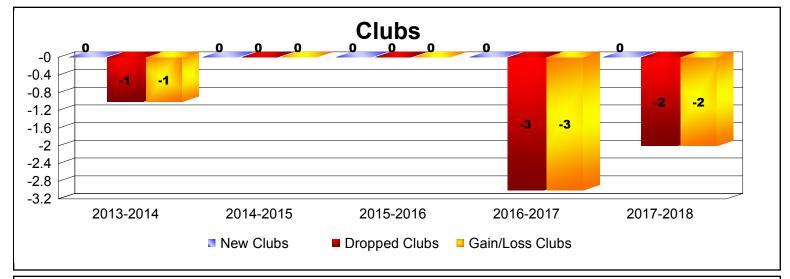
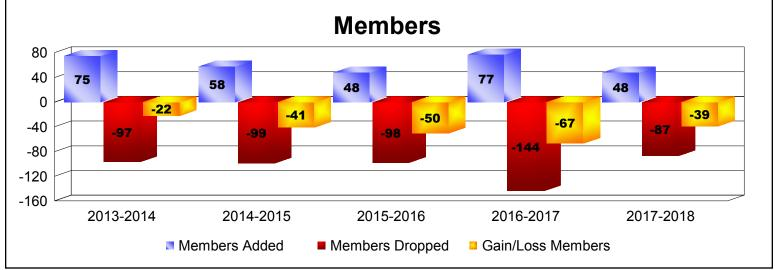
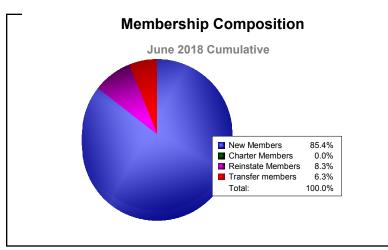
District 101 B

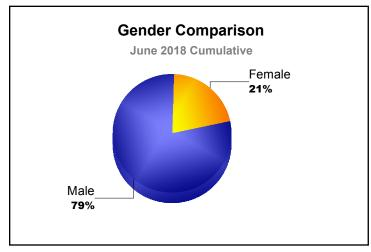
As of June 2018 Cumulative

Year	New Clubs	Dropped Clubs	Gain/ Loss Clubs	New Members	Charter Members	Reinstate Members	Transfer Members	Total Member Added	Total Members Dropped	Gain/ Loss Members
2013-2014	0	-1	-1	64	0	3	8	75	-97	-22
2014-2015	0	0	0	55	0	1	2	58	-99	-41
2015-2016	0	0	0	46	0	1	1	48	-98	-50
2016-2017	0	-3	-3	58	0	0	19	77	-144	-67
2017-2018	0	-2	-2	41	0	4	3	48	-87	-39
Average	0	-1	-1	53	0	2	7	61	-105	-44









MBR0065 Page 1 of 1 8/27/2018 9:27:54AM